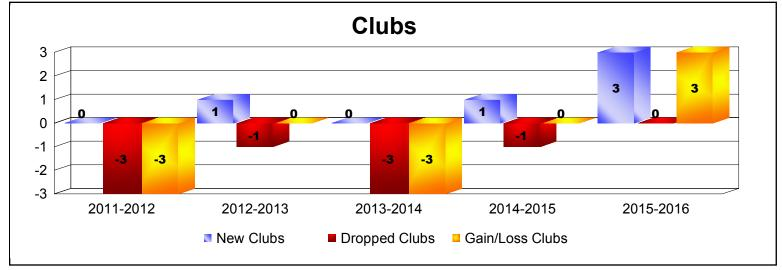
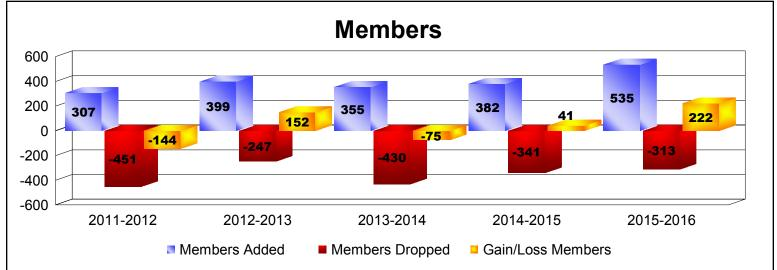
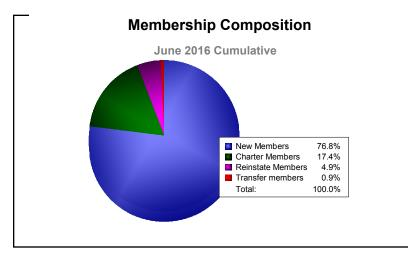
District 300 F

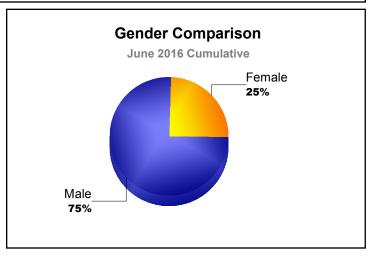
As of June 2016 Cumulative

Year	New Clubs	Dropped Clubs	Gain/ Loss Clubs	New Members	Charter Members	Reinstate Members	Transfer Members	Total Member Added	Total Members Dropped	Gain/ Loss Members
2011-2012	0	-3	-3	294	0	11	2	307	-451	-144
2012-2013	1	-1	0	351	33	12	3	399	-247	152
2013-2014	0	-3	-3	334	3	13	5	355	-430	-75
2014-2015	1	-1	0	316	36	19	11	382	-341	41
2015-2016	3	0	3	411	93	26	5	535	-313	222
Average	1	-2	-1	341	33	16	5	396	-356	39









MBR0065 Page 1 of 1 9/15/2016 10:43:12AM